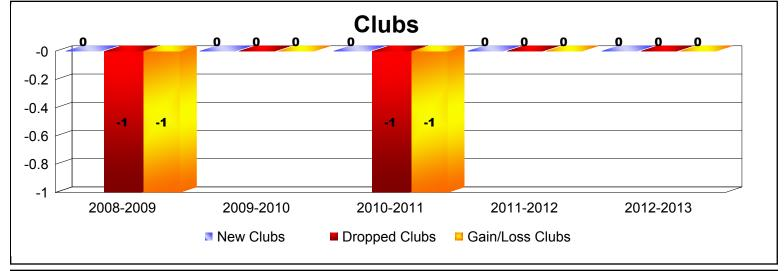
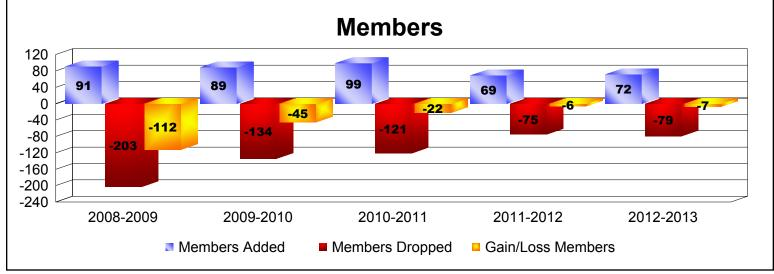
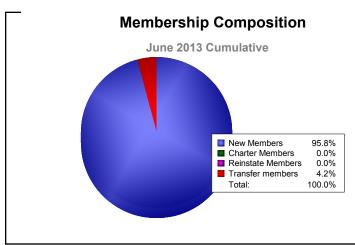
District 1 CS

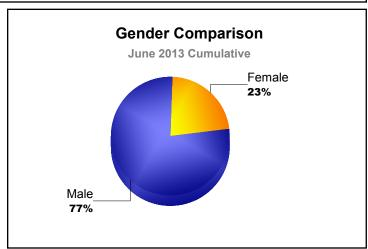
As of June 2013 Cumulative

Year	New Clubs	Dropped Clubs	Gain/ Loss Clubs	New Members	Charter Members	Reinstate Members	Transfer Members	Total Member Added	Total Members Dropped	Gain/ Loss Members
2008-2009	0	-1	-1	81	4	2	4	91	-203	-112
2009-2010	0	0	0	71	3	9	6	89	-134	-45
2010-2011	0	-1	-1	94	0	3	2	99	-121	-22
2011-2012	0	0	0	64	0	3	2	69	-75	-6
2012-2013	0	0	0	69	0	0	3	72	-79	-7
Average	0	0	0	76	1	3	3	84	-122	-38









MBR0065 Page 1 of 1 9/12/2013 11:16:31AM